RINGCENTRAL APP: MAKING CALLS AND CHECKING VOICEMAILS

The RingCentral app enables you to initiate calls in several ways, and also allows you to check, listen, and download your stored voicemails. This guide shows you how to make calls and manage your voicemails conveniently within the app.

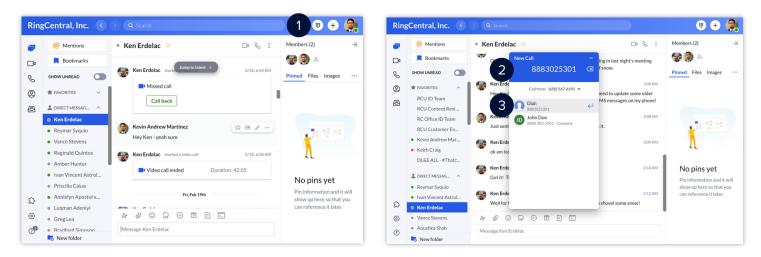
INITIATE A CALL WITHIN AN ACTIVE ONE-ON-ONE CONVERSATION

- 1. Select your preferred one-on-one conversation.
- 2. Click the Phone.

RingCentral, Inc. < > Q Search 2 🗒 + 🦣				
	Ø Mentions	• Ken Erdelac 😒	□ & :	Members (2) →
□٩	Bookmarks	lumn to latert		餐 🌏 24
C	SHOW UNREAD	Ken Erdelac started a video call	2/18, 6:54 AM	Pinned Files Images
0	🛊 FAVORITES 🗸 🗸	Call back		
A	LIRECT MESSAG ^			
(1)	Ken Erdelac			
	Reymar Syquio	Kevin Andrew Martinez Hey Ken - yeah sure		
	 Vance Stevens 	Hey Keil- year sure		
	 Reginald Quintos 	Ken Erdelac started a video call	2/18, 6:58 AM	
	Amber Hunter Ivan Vincent Astrol	-	ion: 42:05	
				No nins vet

INITIATE A CALL MANUALLY

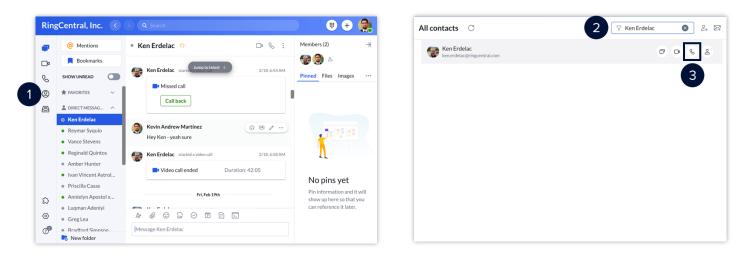
- 1. Click the **Dial pad**.
- 2. Enter your contact's name or phone number.
- 3. Click **Dial** to initiate the call.



INITIATE A CALL FROM YOUR CONTACT LIST

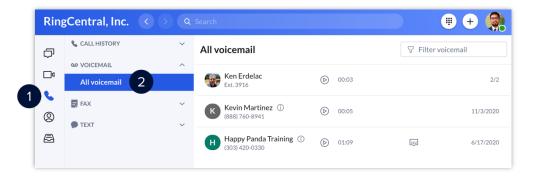
- 1. Click Contacts.
- 2. Type the name of your contact.
- 3. Click **Phone** to initiate the call.

Note: Users may have to click More and then Phone, depending on the RingCentral app window size.



CHECK YOUR VOICEMAILS

- 1. Click the **Phone Fax Text** icon.
- 2. Click **All voicemail**.



Each voicemail gives you the following options:

- A. Play Play the message.
- B. **Show transcript** Show a text transcript of the message.
- C. Add contact Add the sender to your contact list.
- D. Phone Call the sender.
- E. Text Reply to the sender via text or via direct message, if they are a part of your organization.
- F. **Delete** Delete the message.
- G. Mark as unread Mark the message as unread.
- H. Download Download the message as an .mp3 file.
- I. **Block number** Block the sender's phone number.

